

Welcome to The Industrial Truck Association 2016 Business Trends Survey

ITA 2016 Annual Meeting
The Fairmont Scottsdale Princess
Scottsdale, Arizona
USA



2016 Business Trends Survey Task Group

Jesse Cramer, Cascade Corporation

Aurelio Carinci, Hawker Powersource / a division of EnerSys Inc.

Karen Szabo, IMPCO Technologies

Dick Davidson, Thombert Inc.

Jimmy McDonnell, Trelleborg Wheel Systems Americas

James Radous, UniCarriers Americas Corporation

ITA Staff
Brian Feehan
Chuck Harrison





2016 Business Trends Survey Panel Members

Jay Gusler (MCFA - Caterpillar)

Tim Quellhorst (Crown Equipment Corporation)

Moderator

Dick Davidson (Thombert, Inc.)





Survey Sections

Section 1: Markets and Models

Section 2: Procurement Practices

Section 3: Future Technologies and Design Changes

 Each Section is followed by a Qualitative Question specific to that Section

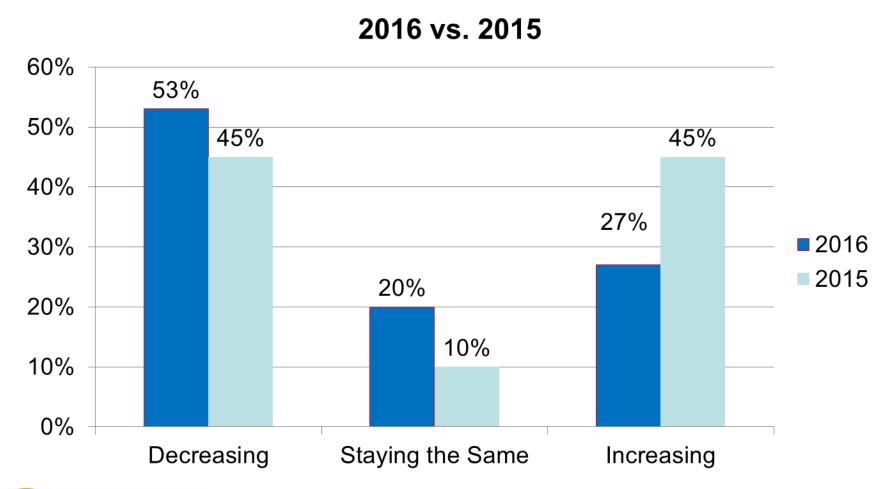


1. Which global market do you see with the greatest potential for lift truck economic growth in the next three years?

Rank each country listed 1-13. One being the greatest growth.

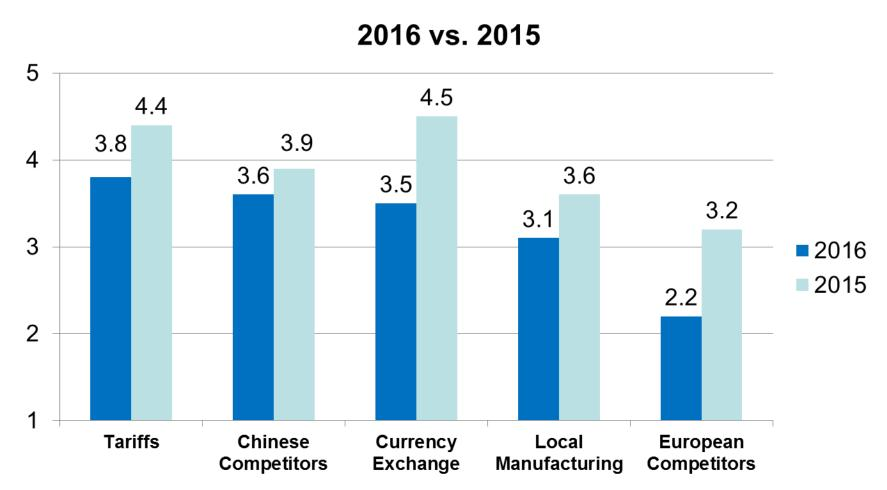
Country	Ranking 2016	Ranking 2015	Ranking 2014	Ranking 2013	Ranking 2012
India	1	1	3	2	9
Mexico	2	3	2	10	3
China	3	7	4	3	10
USA	4	2	6	4	4
Western European Countries	5	8	8	1	1
Eastern European Countries	6	10	7	7	2
Canada	7	5	1	6	N/A
Russia	8	13	9	9	8
Rest of Central America	9	9	11	12	7
Rest of Asia	10	4	10	8	5
Africa	11	11	12	N/A	N/A
Rest of South America	12	6	5	11	11
Brazil	13	12	13	5	4

2. In the South American market, do you see US exports increasing, decreasing or staying the same in the next three years





3. On a scale of 1 to 5, with 5 being High Influence and 1 being No Influence, what influences affect US exports to South America?





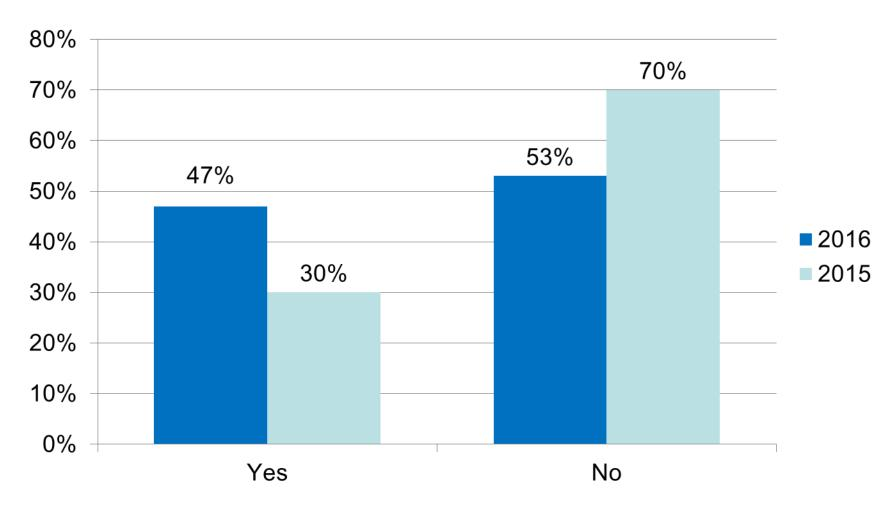
1. <u>Qualitative Question</u> – What South American countries do you see increasing imports of US goods and what countries do you see decreasing imports of US goods?



1A. Qualitative Question – How will the United Kingdom's exit from the European Union affect/impact market conditions in the UK? In the EU? In the US?

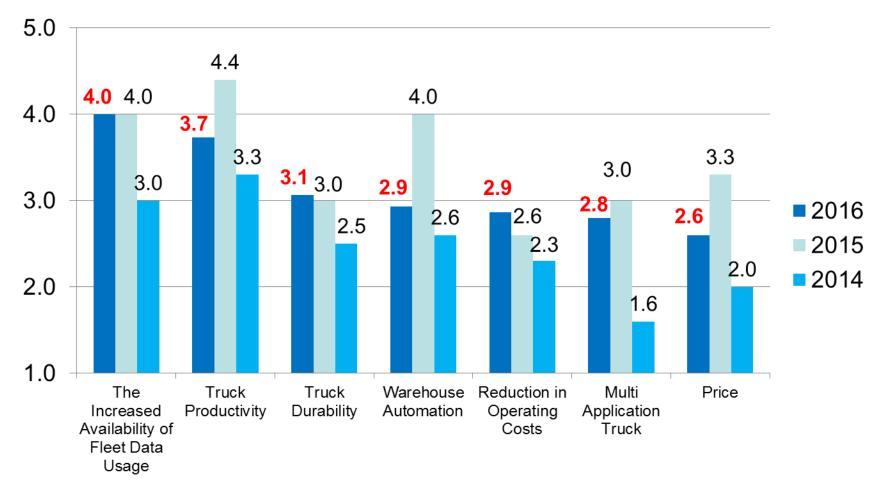


4. Do you see lift truck fleet size being reduced in general?



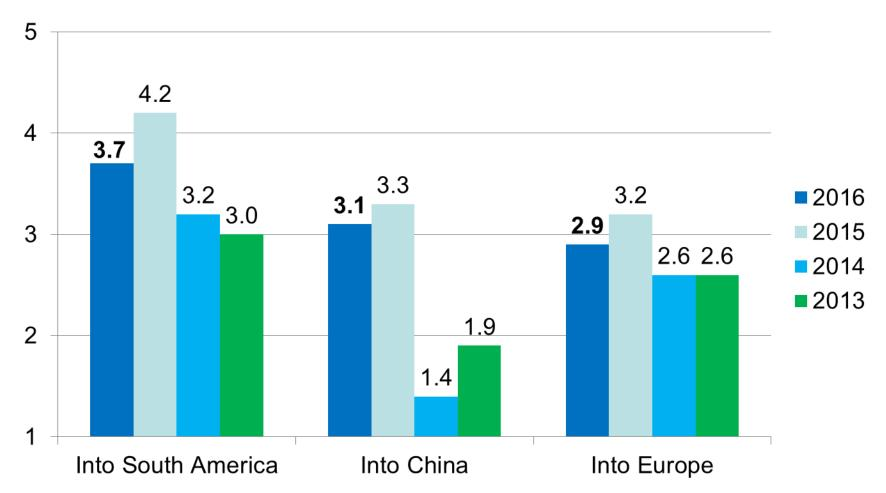


5. On a scale of 1 to 5, with 5 being High Influence and 1 being No Influence, please rate the influence of the following factors on lift truck fleet size reduction.



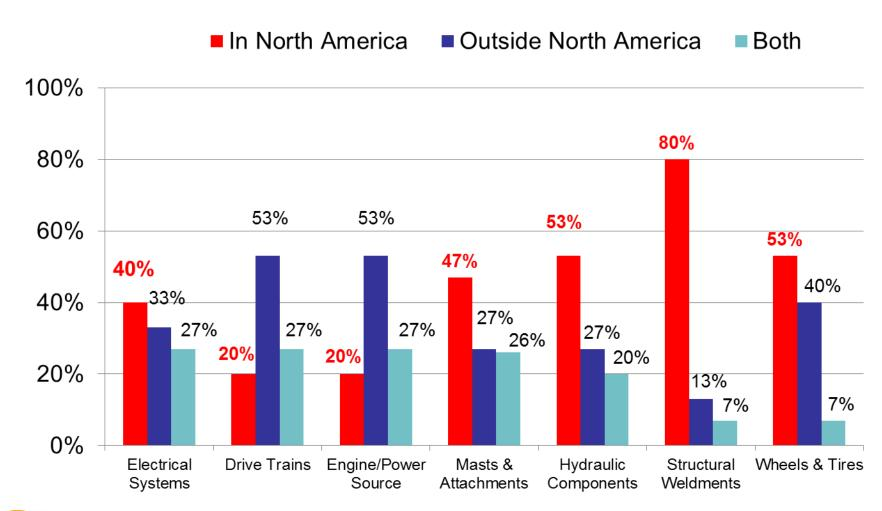


6. On a scale of 1 to 5, with 5 indicating Very Significant Impact and 1 indicating No Impact, if you foresee the duties imposed on imported US manufactured forklifts being eliminated, what impact would that have on market growth in the next three years?



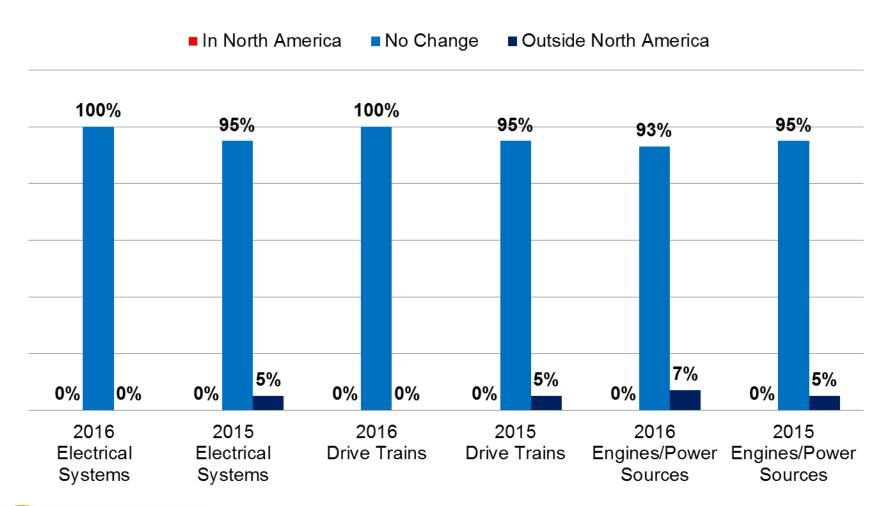


7a. Where do you currently source the following items?



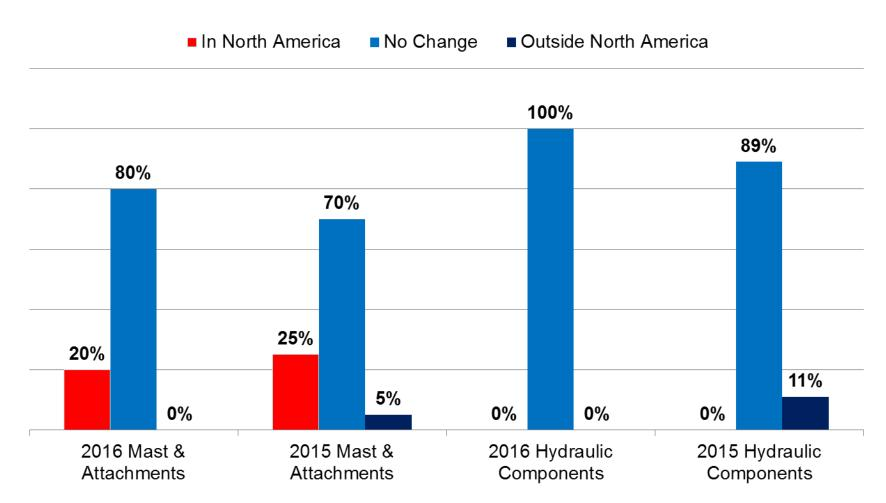


7(b)(1). Do you anticipate changing the source of the following items in North America, Outside North America or No Change in the next three years?



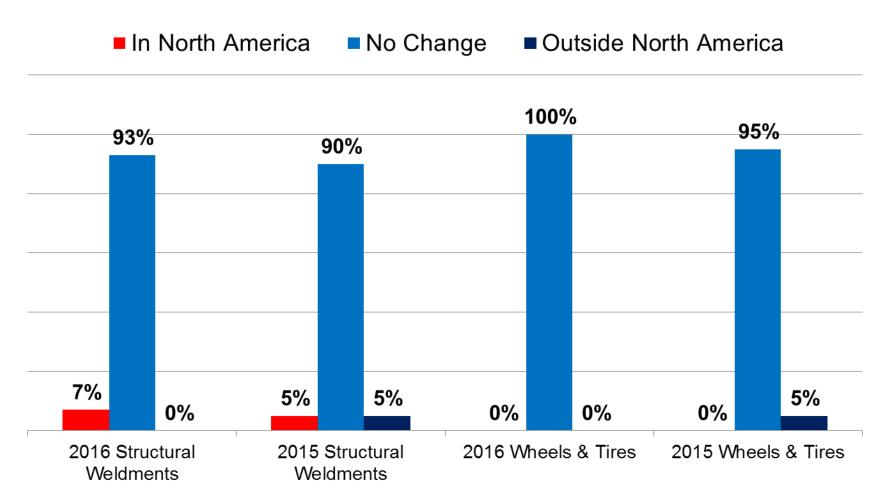


7(b)(2). Do you anticipate changing the source of the following items in North America, Outside North America or No Change in the next three years?





7(b)(3). Do you anticipate changing the source of the following items in North America, Outside North America or No Change in the next three years?

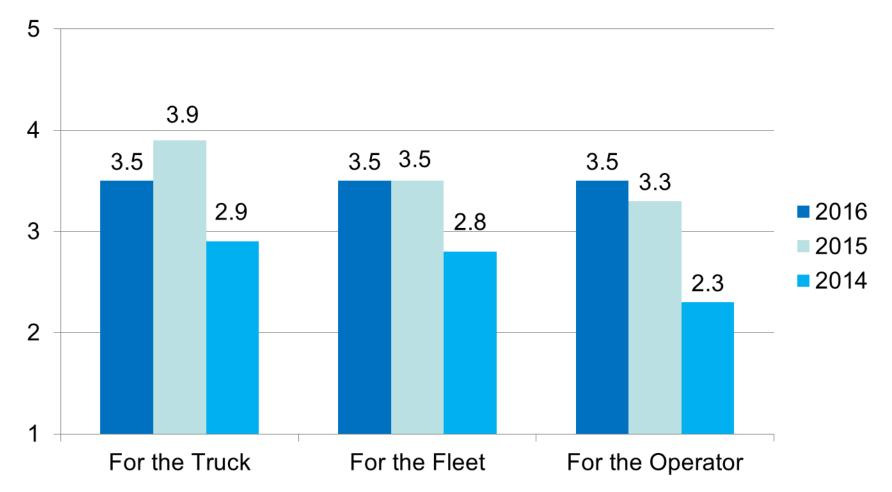




2. <u>Qualitative Question</u> – Does the value or devaluation of your currency influence what regional area you source items and components? Is this an area of exploration to vertically integrate and build in-house?



8. Rate the following on a scale of 1 to 5, with 5 being Will Utilize and 1 being Will Not Utilize, of all North American forklift shipments that will utilize or feature Fleet Data Information for the following?





9. What sources of motive power will show the most growth in electric forklift trucks in the next three years? Please rate the following on a scale of 1 to 3 (where 1=-10% to 0%, 2=>0% to 10%, 3=11% to 20%)

Motive Power Source	1 -10% to 0%	2 >0% to 10%	3 11% to 20%
Lithium Ion	1	10	4
Lead Acid Battery	5	8	2
Fuel Cells	7	8	0

of respondents



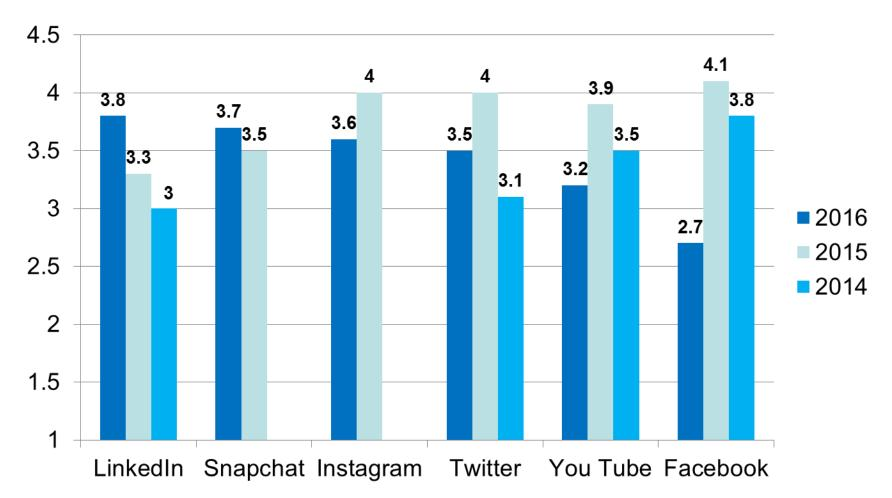
10. What will be the North American market demand for the following types of Internal Combustion powered forklifts in the next three years? Please rate the following on a scale of 1 to 5 (where 1=Up 5%, 2=Up 3%, 3=Same, 4=Down 3%, 5=Down5%)

Internal Combustion Source	1 Up 5%	2 Up 3%	3 Same	4 Down 3%	5 Down 5%
Diesel	0	0	6	5	4
Gasoline	0	1	2	6	6
Compressed Natural Gas	1	1	12	1	0
LPG	1	4	5	2	3
Hybrid	0	2	12	1	0

of respondents



11. Which form of social media do you use as a communication and marketing tool to reach out to your customers? Please rank 1 to 6, with 6 being the highest.





3. <u>Qualitative Question</u> – With the introduction of new technology into the forklift market, do you foresee the need for new (or changes to existing) regulations that govern the industry today?



3A. <u>Qualitative Question</u> – How do you foresee the presidential election impacting US markets with a Trump victory? With a Clinton victory?





2016 Business Trend Survey

Questions?

ITA 2016 Annual Meeting
The Fairmont Scottsdale Princess
Scottsdale, Arizona
USA





2016 Business Trend Survey

Thank You For Your Attention And Participation.

ITA 2016 Annual Meeting
The Fairmont Scottsdale Princess
Scottsdale, Arizona
USA

